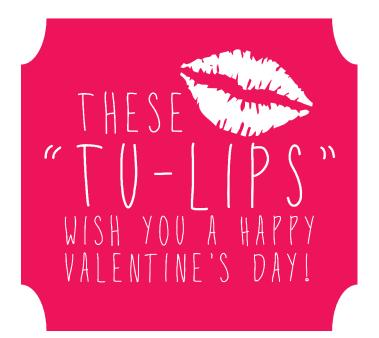
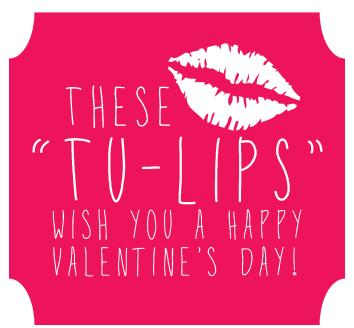
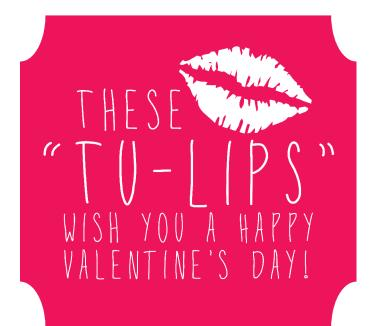
For complete project instructions, visit: http://wp.me/p2PTtg-2vQ









TU-LIPS VALENTINE PRINTABLES

Print onto cardstock, cut out with scissors, and adhere a metal or wooden skewer to the back with hot glue. Pop into a potted tulip for an instant gift for someone special!